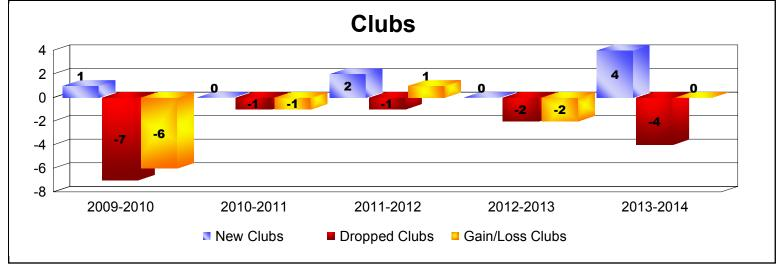
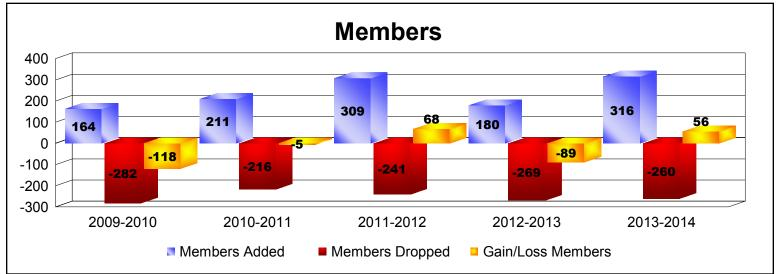
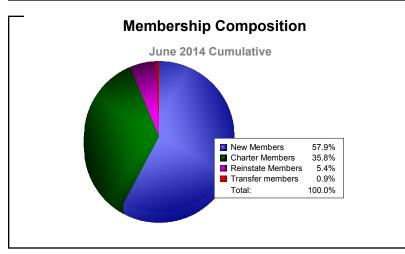
District 118 U

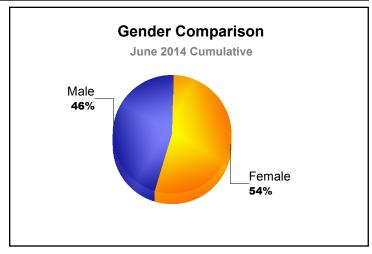
As of June 2014 Cumulative

Year	New Clubs	Dropped Clubs	Gain/ Loss Clubs	New Members	Charter Members	Reinstate Members	Transfer Members	Total Member Added	Total Members Dropped	Gain/ Loss Members
2009-2010	1	-7	-6	115	29	19	1	164	-282	-118
2010-2011	0	-1	-1	189	0	20	2	211	-216	-5
2011-2012	2	-1	1	211	63	28	7	309	-241	68
2012-2013	0	-2	-2	165	2	8	5	180	-269	-89
2013-2014	4	-4	0	183	113	17	3	316	-260	56
Average	1	-3	-2	173	41	18	4	236	-254	-18









MBR0065 Page 1 of 1 9/2/2014 12:29:55PM